

VOTING IN ALBERTA PROVINCIAL ELECTIONS

ENGLISH

Kiskisowasinahikân Vote Kiskisowasinahikâ

Votar bỏ phiếu g∤osować голосувати वोट डी बोट Votar bỏ phiếu g∤osować голосувати वोट डी बोट

OЛОС Stemmen 특

Bumoto हेट **Kiskisow**a

投票 Wahl تصويت さん

Votar Bumoto =

Голос ГОЛОСУВАТИ głosować

手班 Votare boph

Stemmen वोट

Kiskisowasinahi

Vote Bumoto Wahl

Kiskisowasina

Votar bo phiếu głosować

ОЛОС Stemmen 특

Bumoto हेट **KiSKISOW** त

投票 Wahl تصويت

Votar Bumoto 4

Голос ГОЛОСУВАТИ głosować

English English French Tagalog Tagalog German **Deutsche** ਪੰਜਾਬੀ Punjabi 汉语/漢語 Chinese

Spanish Arabic

Vietnamese

Polish

Ukrainian

Hindi

Farsi

Russian

Dutch Korean

Italian Cree

Blackfoot

Français Español العريبة Tiếng Việt **Polskie** український हिन्दी فارسي

русский **Nederlands**

하국어

Italiano

Nehiyawewin

Siksikáí powahsin

men 투표 **Votare** sowasinahikân رای bỏ phiếu تصو oto تصویت Wahl Голос głosować 手班 **己** Stemmer bỏ phiếu しり 投票 वोट głosować inahikân 투표 صويت Wahl تصویت हेट 投票 **Asinahikân** Vote ować голосувати वोट رای वोट

men 투표 **Votare** sowasinahikân رای bỏ phiếu تصو

Oto تصویت Wahl Голос głosować 丰亚 **そ** Stemmen

투표 Votare bở phiếu 이 投票 手 Votare bổ phiếu い 投票 Stemmen वोट głosować Stemmen वोट głosować Kiskisowasinahikân 투표تصيت Kiskisowasinahikân 투표صويت

QUALIFICATIONS

You must be:







a Canadian citizen

18+ years of age, and

a resident of Alberta

REGISTRATION

To vote, you must register. You can register in advance or at the poll.

Option #1 - In Advance:

Online - voterlink.ab.ca

Use your Alberta Driver's Licence or Alberta Identification Card to access the online system.

If you do not have this ID, call 1-877-422-8683.



Option #2 - At the Poll:

When you go to vote

You must show us documents with your

- Full legal name, and the
- · Address where you currently live

You will also need to sign a form stating that you are a qualified voter.

See the next page to learn what ID we accept.

IDENTIFICATION

To prove your identity, you must show at least one piece of government-issued photo ID.

If this is not possible, you may show two pieces of ID instead. But, both pieces must give your full name and one piece must show your current physical address to be valid.

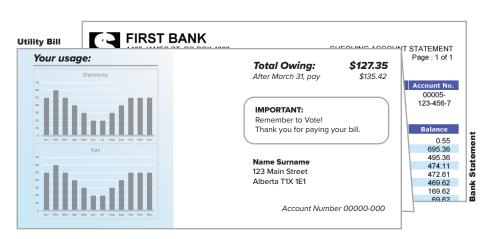
If you have no ID at all, another person may vouch for you. Contact us to learn more about this process.


Examples of ID that show name:





Examples of ID that show name and address:






Vehicle Registration

A full list is available online at: elections.ab.ca/voters/id-required-to-vote/

VOTING OPTIONS

Election Day

- Voting takes place at your local school, church, or community hall
- All polls are open from 9:00 am to 8:00 pm
- You may only vote at your assigned poll



Advance Polls

- Voting takes place in nearby malls, libraries, or universities
- Most polls are open between 9:00 am and 8:00 pm, but hours may vary
- You may vote at any advance poll you choose
- Runs Tuesday through Saturday the week before Election Day



Special Ballot

- Voting takes place at your local election office, or by using a mail-in ballot
- It is available for persons who cannot otherwise vote
- Electors voting by mail should order their ballot early, as it takes time to process
- Must return the package before Election Day
- Available as soon as the election begins until Election Day (28-day period)

Request a mail-in ballot online at <u>elections.ab.ca</u> or by calling 1-877-422-8683.



VOTING IN PERSON

Voting in Person

The voting process follows these steps:

- When you arrive, you will meet with an election officer who will confirm your registration
- 2) If you have already registered, the election officer will direct you to an open voting station
- 3) You will then need to confirm your name and address to receive your ballot
- 4) Go behind the privacy screen. Mark your ballot with an "X" or fill in the circle next to the candidate you wish to vote for.
- 5) Return the ballot to the election officer, place it in the ballot box and celebrate!

l've made a mistake...

If you have made a mistake, please speak to the person who gave you your ballot. They can give you a replacement ballot.

Secrecy

Your ballot is secret. Unless you need assistance, do not show anyone how you have voted. Do not take or share photos of your ballot on the internet.

Registration

Y

Check-In at your Poll

Y

Receive your Ballot

Y

Vote

Y

Celebrate

VOTING BY MAIL

Voting by Mail

The vote by mail process follows these steps:

- 1) Apply for your ballot package early at elections.ab.ca
- 2) Receive your ballot package in the mail
- 3) Write in the name of the candidate or party you wish to vote for on the ballot (Candidates available at elections.ab.ca)
- 4) Complete and sign your declaration form and make a copy of your ID
- 5) Prepare the package for return
- 6) Mail it back before Election Day



Apply for and Receive Ballot



Vote



Complete Forms and Include ID



Package



Return by Mail

ACCESSIBILITY

We offer several options to help you vote:



Bring your Own Device

to help the visually impaired read the ballot by themselves



Oversized Pencil

to give persons with grip issues a way to comfortably mark their ballot



Voter Template

to help the visually impaired vote in a way that protects their secrecy



Handheld Magnifier

to give persons with reduced vision a way to see the text clearly



Level Access

to improve access to the polling place



Voter Assistance

to provide help or to allow help from a trusted friend of the voter



Suite 100, 11510 Kingsway NW Edmonton, Alberta T5G 2Y5

Toll Free: 310-0000 | Phone: 1-877-422-VOTE (8683) www.elections.ab.ca | info@elections.ab.ca