

VOTING IN ALBERTA PROVINCIAL ELECTIONS

Tiếng Việt

ENGLISH

Vote Bumoto V Kiskisowa: **デム**な bỏ phiếu głoso ОЛОС Stemm Bumoto हेट **KiSKIS** 投票 Wahl مويت Votar ?eligio Голос ГОЛОСУВАТИ 9 투표 Votare Stemmen Li votee 投票 Vote Bumoto W Ka nawasona Votar bỏ phiếu głoso ك دالي ОЛОС Bumoto हेट **Kiskis** 投票Codeeご Votar Bumo Голос **ГОЛОСУВАТИ** 9 투표 Votare

haze wîcha

English English French **Français Blackfoot** Siksikatsipowahsin Dene Denesuline **Michif** Michif **Plains Cree** nehiyawak Stoney/Nakoda/Sioux Îethka Sakawiyniw pekikskweywin **Woods Cree** العربية **Arabic** 简体中文 **Chinese (Simplified)** 繁體中文 **Chinese (Traditional) Nederlands Dutch** فارسی Farsi **Deutsch** German हिंदी Hindi Italian Italiano 하국어 Korean **Polish Polski** ਪੰਜਾਬੀ **Punjabi** Русский Russian Somali Soomaali **Spanish Español Tagalog Tagalog** ትግርኛ **Tigrinya Ukrainian Українська** Urdu ار دو


Vietnamese

근군 投票 رای वोट وای वेट Codee 투표 Votare bnat ayisenew رای bỏ phiếu ح Wahl Голос ć 丰亚 **己** Stemmer phiếu رای 投票 głosować hikân 투표صويت きて 投票 parhom Vote голосувати वोट رای वोट **투표 Votare** vasinahikân رای ۲۶۲ełigidh Wahl Голос تصویت Stemmen کے ووٹ ڈالیں ن Li voteeرای głosować

QUALIFICATIONS

You must be:







- a Canadian citizen
- 18+ years of age, and
- a resident of Alberta

REGISTRATION

To vote, you must register. You can register in advance or at the voting place.

Option #1 - In Advance:

Online - voterlink.ab.ca

Use your Alberta Driver's Licence or Alberta Identification Card to access the online system.

If you do not have this ID, call 1-877-422-8683.



Option #2 - At the Voting Place:

When you go to vote

You must show us documents with your

- Full legal name, and the
- · Address where you currently live

You will also need to sign a form stating that you are a qualified voter.

See the next page to learn what ID we accept.

IDENTIFICATION

To prove your identity, you must show at least one piece of government-issued photo ID.

If this is not possible, you may show two pieces of ID instead. But, both pieces must give your full name and one piece must show your current physical address to be valid.


If you have no ID at all, another person may vouch for you. Contact us to learn more about this process.

Examples of ID that show name:





Examples of ID that show name and address:






Vehicle Registration

A full list is available online at: elections.ab.ca/voters/id-required-to-vote/

VOTING OPTIONS

Election Day

- Voting takes place at your local school, church, or community hall
- All locations are open from 9:00 am to 8:00 pm
- You may only vote at your assigned voting place



Advance Voting

- Voting takes place in nearby malls, libraries, or universities
- Most locations are open between 9:00 am and 8:00 pm, but hours may vary
- You may vote at any advance location you choose
- Runs Tuesday through Saturday the week before Election Day



Special Ballot

- Voting takes place at your local election office, or by using a mail-in ballot
- It is available for persons who cannot otherwise vote
- Electors voting by mail should order their ballot early, as it takes time to process
- Must return the package before Election Day
- Available as soon as the election begins until Election Day (28-day period)

Request a mail-in ballot online at elections.ab.ca or by calling 1-877-422-8683.



VOTING IN PERSON

Voting in Person

The voting process follows these steps:

- When you arrive, you will meet with an election officer who will confirm your registration
- 2) If you have already registered, the election officer will direct you to an open voting station
- 3) You will then need to provide identification to prove your name and address to receive your ballot
- 4) Go behind the privacy screen. Mark your ballot with an "X" or fill in the circle next to the candidate you wish to vote for.
- 5) Return the ballot to the election officer, place it in the ballot box and celebrate!

I've made a mistake...

If you have made a mistake, please speak to the person who gave you your ballot. They can give you a replacement ballot.

Secrecy

Your ballot is secret. Unless you need assistance, do not show anyone how you have voted. Do not take or share photos of your ballot on the internet.

Registration

Y

Show ID

Y

Receive your Ballot

Y

Vote

Y

Celebrate

VOTING BY MAIL

Voting by Mail

The vote by mail process follows these steps:

- Apply for your ballot package early at elections.ab.ca
- 2) Receive your ballot package in the mail
- 3) Write in the name of the candidate or party you wish to vote for on the ballot (Candidates available at elections.ab.ca)
- 4) Complete and sign your declaration form and make a copy of your ID
- 5) Prepare the package for return
- 6) Mail it back before Election Day



Apply for and Receive Ballot



Vote



Complete Forms and Include ID



Package



Return by Mail

ACCESSIBILITY

We offer several options to help you vote:



Bring your Own Device

to help the visually impaired read the ballot by themselves




Oversized Pencil

to give persons with grip issues a way to comfortably mark their ballot



Voter Template

to help the visually impaired vote in a way that protects their secrecy



Handheld Magnifier

to give persons with reduced vision a way to see the text clearly



Level Access

to improve access to the voting place



Voter Assistance

to provide help or to allow help from a trusted friend of the voter



Suite 100, 11510 Kingsway NW Edmonton, Alberta T5G 2Y5

Toll Free: 310-0000 | Phone: 1-877-422-VOTE (8683) www.elections.ab.ca | info@elections.ab.ca